Migration and politics

Day 4, Session 3
Andy Eggers







"EU to Propose Relocation of 40,000 Syrians, Eritreans From Italy and Greece", Wall Street Journal, 25 May 2015

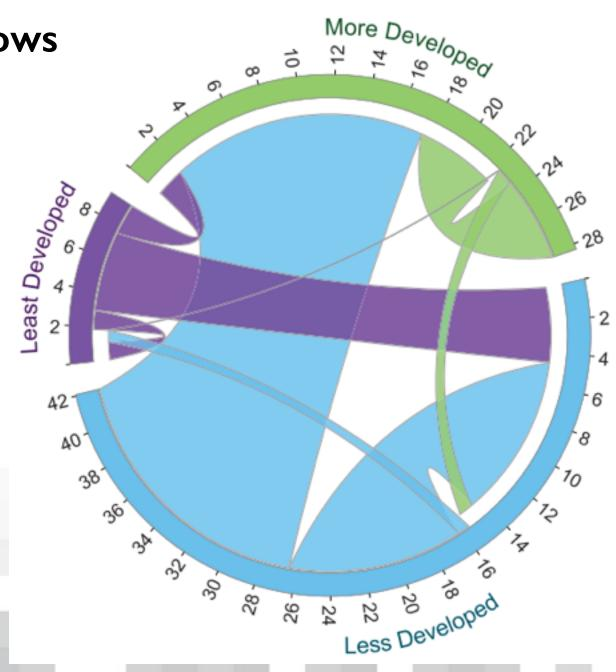
"Hungary closes Serbian border crossing as refugees make for Austria on foot", The Guardian, 4 Sept 2015



Migration flows

2005-2010

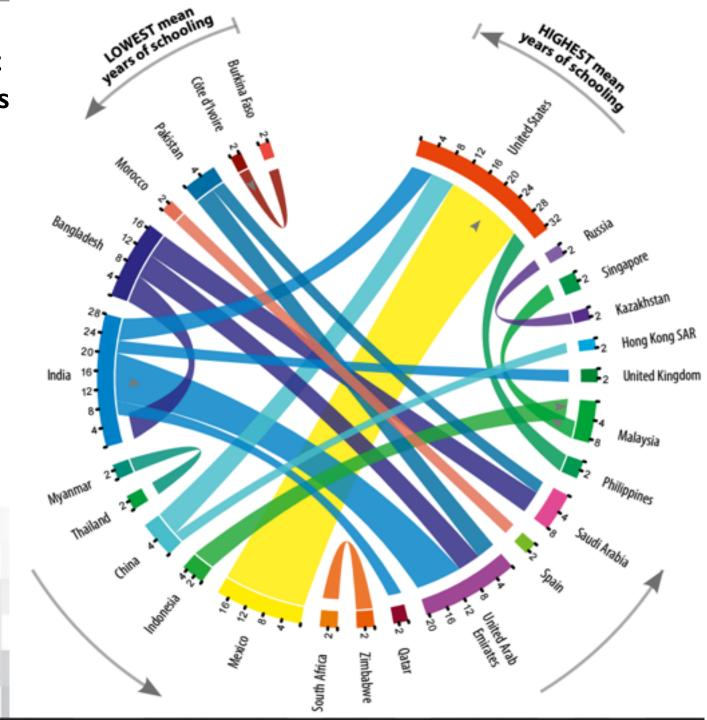
Estimated from UN stock tables. See Abel and Sander (2014) "Quantifying global international migration flows" Science

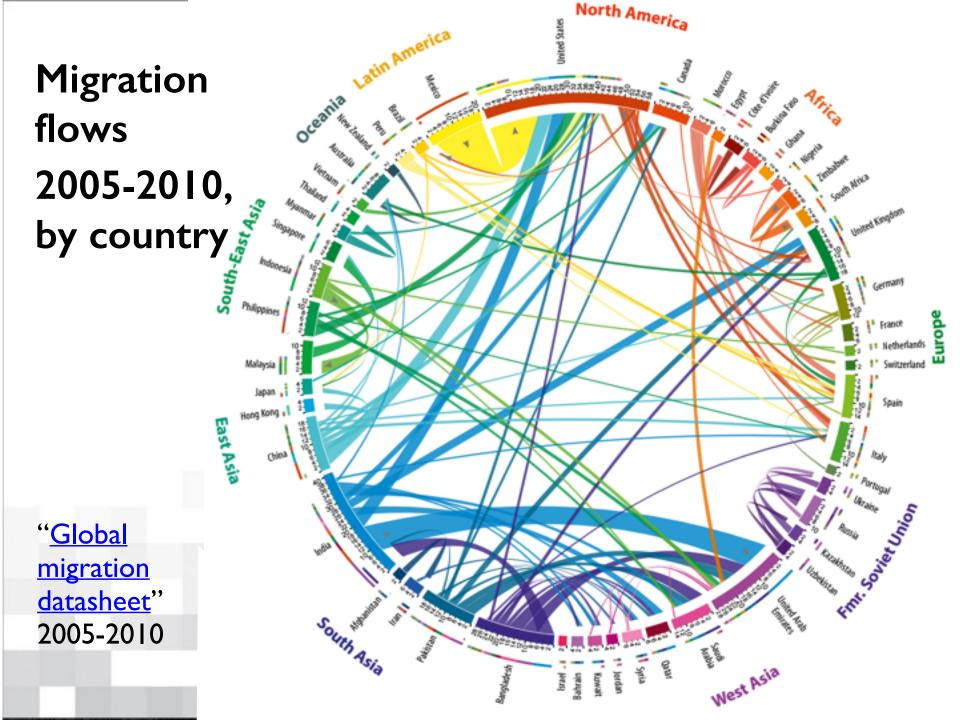


North America Central America 1 N W A Migration flows 2005-2010, by region South-East Asia 4 3 2 Estimated from UN SOLOG WOOL stock tables. See Abel and Sander (2014) "Quantifying global international Central migration flows" Science N 95 A Western Asia

Twenty largest migration flows 2005-2010, w. countries arranged by education

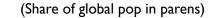
"Global
migration
datasheet"
2005-2010

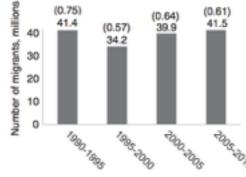


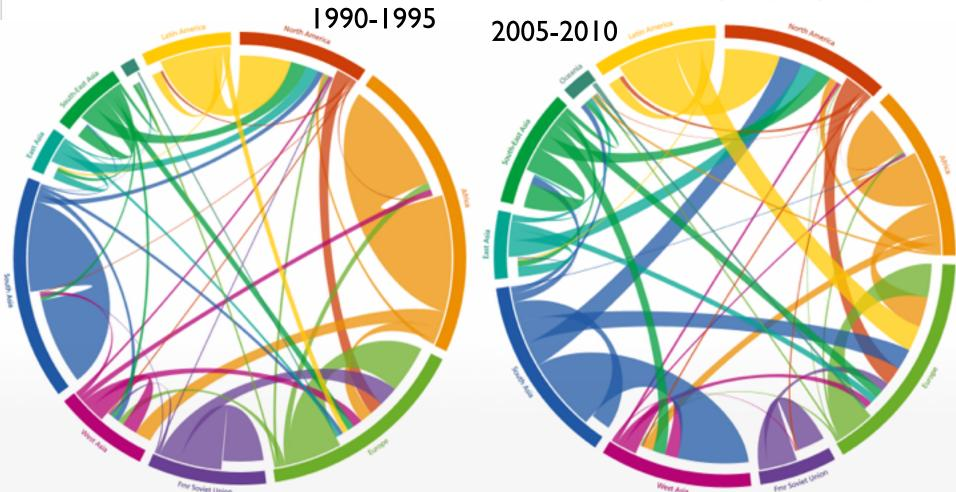


Migration flows over time

Total amount of migration fairly steady over 20 years (Abel and Sander, 2014) ...







The politics of immigration



Immigration touches on multiple dimensions of politics:

- Economic: supply of labor to businesses; labor market competition; fiscal burden
- Cultural: language, race/ethnicity, religion, values
- International: supranational governance (e.g. EU, UNHCR); security; humanitarian assistance





Immigration policy elements



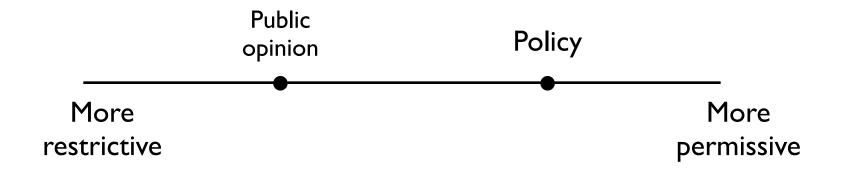
- Admission: Who is admitted, and under what terms
 - Employer sponsorship, points systems, hybrids
 - Family unification
 - National origin
 - Humanitarian visas
- Integration: language classes; integration & anti-discrimination programs
- Enforcement: border control, deportation (where?) vs. amnesty, access to state resources

International component.

The "gap" thesis



Big puzzle in immigration policy (in liberal democracies) is gap between public policy and public opinion:



How would Olson explain this?

Other explanations?

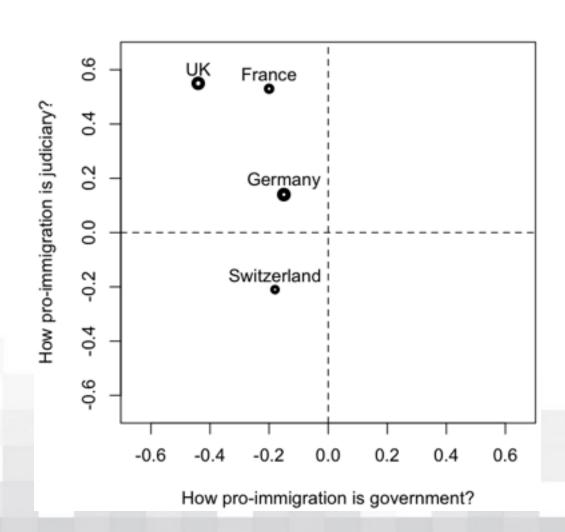
See work of Gary P. Freeman. See also Statham and Geddes 2006 on UK case for critiques.

Role of the judiciary



In some cases judiciary is more pro-immigration than governments (and public).

Statham and Geddes (2006) analysis of immigration policymaking in four countries.



Immigration is related to public opinion



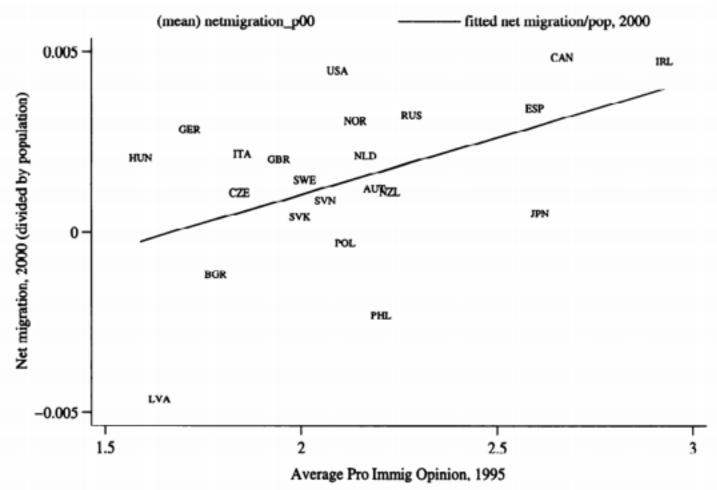


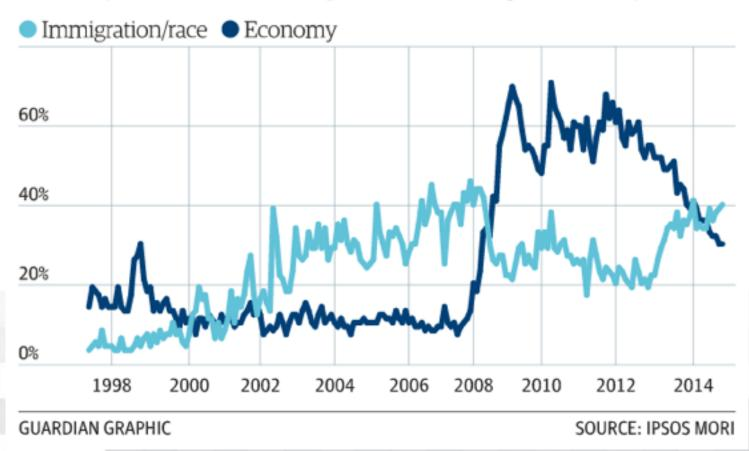
Figure 8. The impact of individual attitudes towards immigrants on migration inflows (ISSP 1995)

Importance of immigration as a political issue



Immigration v economy

What do you see as the most important issue facing Britain today?

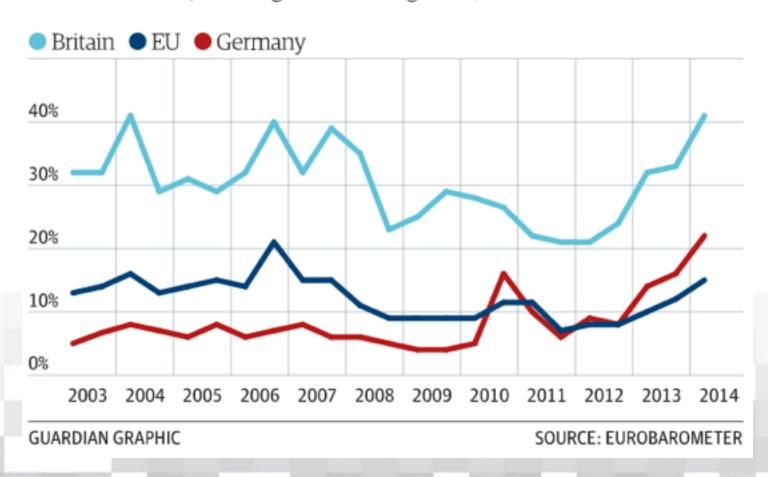


Importance of immigration as a political issue



Immigration The European view

What do you think are the two most important issues facing your country at the moment? (Answer given as immigration)



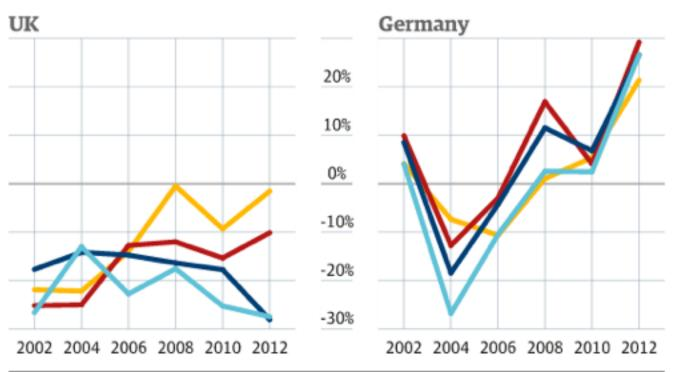
Benefits of immigration?



Immigration Good for the economy?

Is immigration bad or good for country's economy? Net 'good' score

- Born pre war (before 1945)
- 1945) Baby boomers (1945-65)
- Generation X (before 1966-79)
- Generation Y (1980-2000)



GUARDIAN GRAPHIC

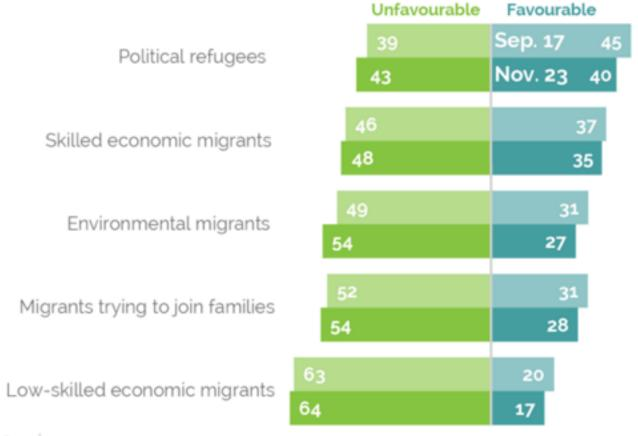
SOURCE: EUROPEAN SOCIAL SURVEY

Recent attitudes in France



French attitudes to migration, before and after Paris


How favourable are you to France allowing in more of the following categories of migrants – of all religions, coming from Africa, eg Eritrea, and the middle east, eg Syria and Iraq? Representative sample of 1006 French adults (%)



What explains/influences preferences toward immigrants?









Labor market competition?

What explains/influences preferences toward immigrants?





Beliefs about social impacts?

Some evidence from U.S. surveys



Scheve & Slaughter (2001): respondents with lower wages & less education are more opposed to immigration.

Can this be explained by:


- labor market competition?
- differing beliefs about social impacts?

Some evidence from U.S. surveys



What if we ask separately about low-skilled and high-skilled immigrants?

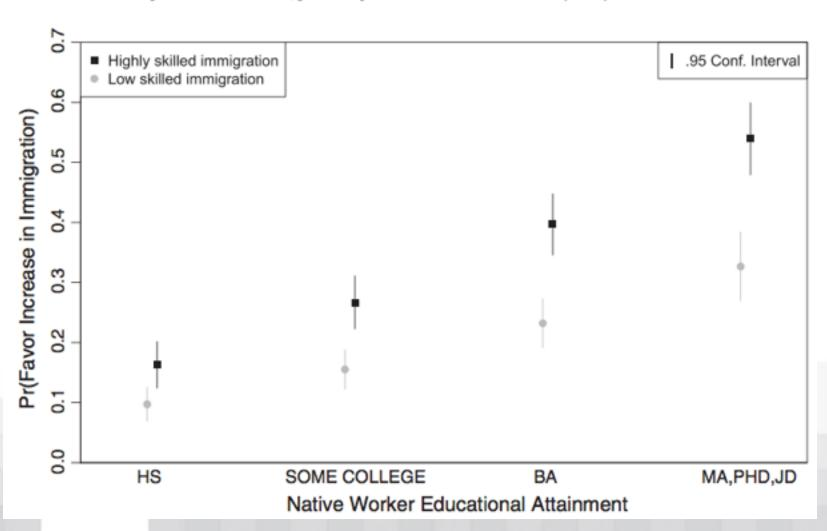
Suppose labor market competition is key determinant. What support for low-skilled and high-skilled immigration should we expect at each educational level?



Some evidence from U.S. surveys



J. Hainmueller et al. / Journal of International Economics 97 (2015) 193-207



"Who gets a Swiss passport?"



Until 2003, some Swiss municipalities handled naturalization applications by referendum via secret ballot.

C'////, G'////, italienische Staatsangehörige, Gerliswilstrasse 26, 6020 Emmenbrücke

p//// J:////, ungarischer Staatsangehöriger, Ghürschweg 13, 6020 Emmenbrücke





Geburtsort: Pietrelcina (I) Geburtsdatum: 9. Dezember 1939

Zivilstand: geschieden Ausbildung: Volksschule

Bisherige Tätigkeiten: Mitarbeit auf elterlichem Bauerngut,

Lingerie-Mitarbeiterin in Hotels

Jetzige Tätigkeit: IV-Rentnerin seit 1997

Arbeitgeber: -

Einreise in die Schweiz: 15. Oktober 1962 Zuzug nach Emmen: 23. September 1970

Hobbys:

Steuern: Steuerbares Einkommen Fr. 33 900.-

Steuerbares Vermögen Fr. 28 000.-

Kinder: -

Einbürgerungstaxe: Fr. 123.-Einbürgerungsgebühr: Fr. 500.-

Geburtsort: Bucsa (H) Geburtsdatum: 14. Mai 1938

> Zivilstand: geschieden

Volksschule, Lehre als Mineur und Sprengmeister. Ausbildung:

Zusatzausbildung als Maler

Bisherige Tätigkeiten: Bau-Hilfsarbeiter, selbstständiger Maler Jetzige Tätigkeit: IV-Rentner seit 1987 (Verkehrsunfall)

Arbeitgeber: -

Einreise in die Schweiz: 17. November 1956

Zuzug nach Emmen: 26. Juni 1991

Fischen, Pilze sammeln, Modeliflugzeuge basteln

Steuern: Steuerbares Einkommen Fr. 28 400,-Steuerbares Vermögen Fr. 0.-

Kinder: -

Einbürgerungstaxe: Fr. 100.-Einbürgerungsgebühr: Fr. 500.-

"Who gets a Swiss passport?" (2)



What features predict the proportion of "no" votes?

FIGURE 2. Effect of Applicant Characteristics on Opposition to Naturalization Requests

Sociodemographics:

Male (0/1)

Married (0/1)

Children (0/1)

Age: 21-40 Years (0/1)

Age: 41-60 Years (0/1)

Age: 60+ Years (0/1)

Attractive (0/1)

Immigration History:

Applications (#)

Born in Switzerland (0/1)

Years since Arrival (#/10)

Refugee (0/1)

Economic Credentials:

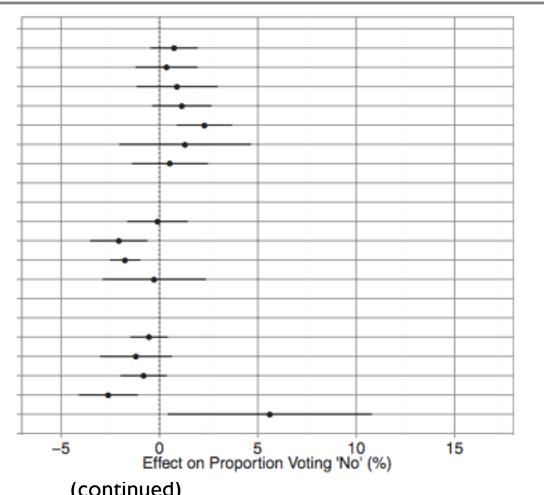
Education: Middle (0/1)

Education: High (0/1)

Skill: Middle (0/1)

Skill: High (0/1)

Unemployment (0/1)



(continued)

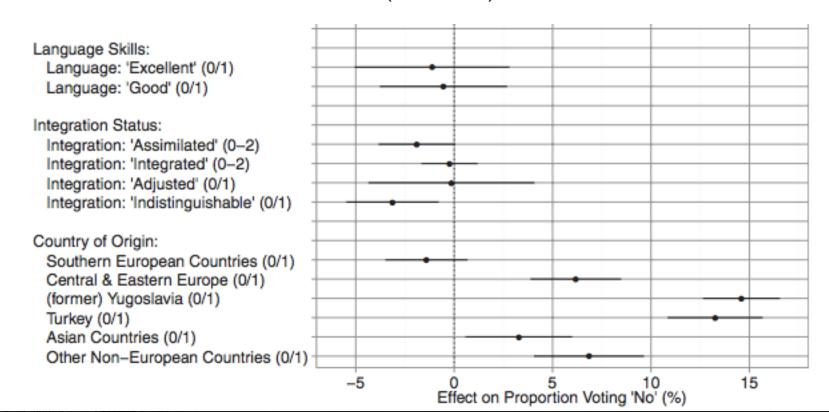
"Who gets a Swiss passport?" (3)



What features predict the proportion of "no" votes?

FIGURE 2. Effect of Applicant Characteristics on Opposition to Naturalization Requests

(continued)




"Who gets a Swiss passport?" (4)



What explains this bias?

- Some evidence for statistical discrimination: applicant's education and skill level more predictive of result for applicants from Turkey and former Yugoslavia
- Some evidence for taste-based discrimination: applicant being from Turkey/former Yugoslavia more predictive of result in municipalities that were more supportive of 1982 anti-immigration referendum

D''' J:''', ungarischer Staatsangehöriger, Ghürschweg 13, 6020 Emmenbrücke



Geburtsort: Bucsa (H) Geburtsdatum: 14. Mai 1936 Zivilstand: geschieden

Ausbildung: Volksschule, Lehre als Mineur und Sprengmeister,

Zusatzausbildung als Maler

Bisherige Tätigkeiten: Bau-Hilfsarbeiter, selbstständiger Maler Jetzige Tätigkeit: IV-Rentner seit 1987 (Verkehrsunfall)

Arbeitgeber: -

Einreise in die Schweiz: 17. November 1956 Zuzug nach Emmen: 26. Juni 1991

Hobbys: Fischen, Pilze sammein, Modeliflugzeuge basteln

Steuern: Steuerbares Einkommen Fr. 28 400,-

Steuerbares Vermögen Fr. 0.-

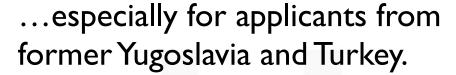
Kinder: -

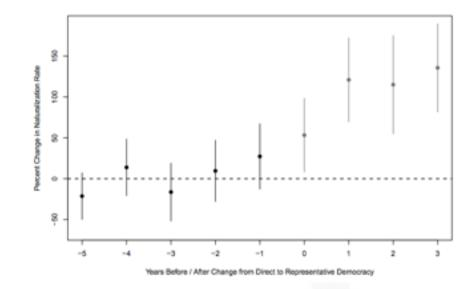
Einbürgerungstaxe: Fr. 100.-Einbürgerungsgebühr: Fr. 500.-

"Who gets a Swiss passport?" (5)



Naturalization rates higher, and discrimination lower, when decisions are made by representative councils rather than popular referendum.






Insight into sources of the "gap"?

Effects of migration on country of origin



Four channels for effects (Kapur, 2010):

- prospective: how does prospect of leaving affect choices? e.g. education
- absence: do departures affect wages? political pressures/stability?



Devesh Kapur, University of Pennsylvania

- diaspora: remittances of money, but also ideas
- return: bringing back education, expectations, ideas

Kapur (2010) on effect of out-migration in India



Major episodes of emigration from India:

- to UK following WWII: unskilled & semi-skilled; sometimes via Africa
- to the Middle East from late 1960s: (mostly) unskilled & semi-skilled
- to the US from 1965: highly skilled & students, later IT workers

Positive impacts:

- strengthened commitment to liberal politics in India
- gave elites an "escape hatch", which made them more amenable to the inclusion of marginalized social groups ("silent social revolution")

But nationalist diaspora also blamed for inflaming religious conflict.

Summing up



Immigration politics has it all!

- what determines policy?
- what determines preferences?
- what is the impact on political competition?

Challenging public policy issue for the future; important feature of political debate/realignments.